



2D Electronic Compass

General Description

DEM201The two-dimensional electronic compass adopts industrial-grade single-chip microcomputers with high reliability and strong anti-interference ability and The high-precision agnetic sensor and drive chip are composed of integrated hard magnetic interference and soft magnetic interference compensation technology. Can be ordered Customized according to user needs, the electronic compass function can be integrated into various products very conveniently and quickly.

Specifications

Heading accuracy: 1.2° Tilt angle accuracy: 0.15°

Anti-vibration performance: >2000g Store temperature : -55°C~+100°C

Applications

1: Industrial automatic leveling

3: Solar automatic tracking

5: Lifting angle control of cranes

7: Measuring and mapping instruments

Tilt angle resolution: 0.15°

Tilt angle measuring range: ±45°

Wide temperature working: -40° C ~ $+85^{\circ}$ C Output signal:RS232 , RS485 , TTL , CAN

2: Medical equipment

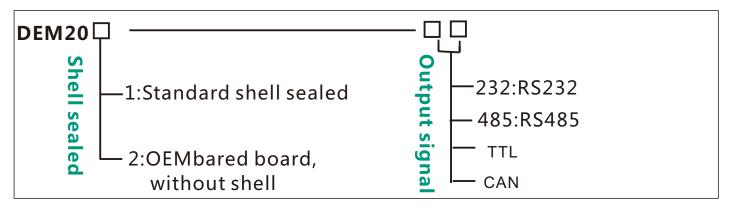
4: Tower tilt monitoring

6: Structural deformation monitoring

8: Military equipment automation



Ordering information



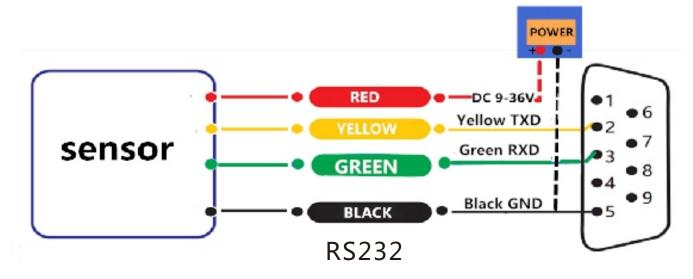
E.g:DEM20 1-232 : standard/ RS232 output

Electrical parameters

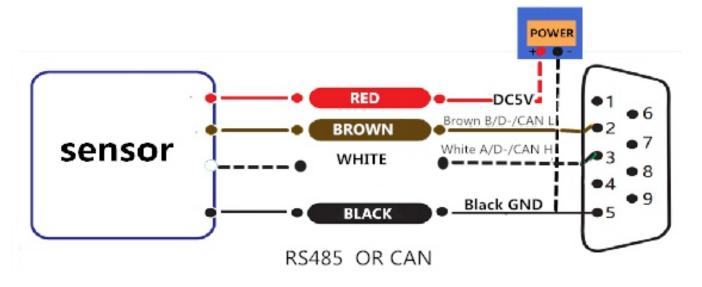
	Heading accuracy	1.2°[1] (RMS)	
Compass Heading Parameters	Resolution	0.3°	
	Repeatability	0.3°	
	Pitch accuracy	0.15°	
	Roll accuracy	0.15°	
Heading	Resolution	0.01°	
	Compass tilt the best compensation angle range	±40°	
Calibration	Hard iron calibration	Yes	
	Soft iron calibration	Yes	
	Limited tilt user calibration	Yes	
Physical features	Dimension	L59 x W37 x H22.6 (mm)	
	Weight	100g	
	Interface connector	7-pin	
Interface features	Start delay	<50MS	
	Maximum sample rate	10Hz/S	
	Communication rate	2400 to 19200samp0baud	
	Output format	Binary high performance protocol	
Power	Power supply voltage	(Default) DC+5V	
	Current(Maximum)	40mA	
	ldeal mode	35mA	
	Wide temperature working	-40°C ~ +85°C	
Enviroment	Storage temperature	-45°C+125°C	
	Resistance shock performance	3000g	

Electrical Connection

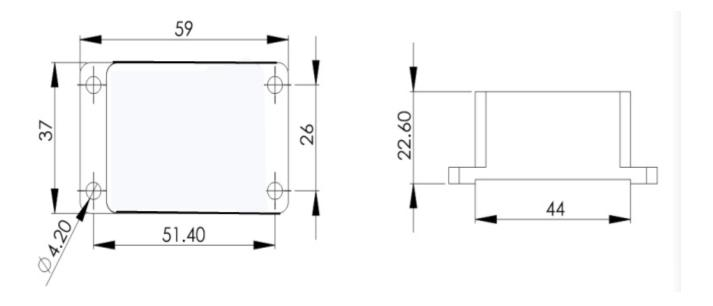
Line	RED	BLACK	YELLOW	Green
color				
function	DC 9V~36V Power positive	GND Power Negative	RS232(RXD)	RS232(TXD)



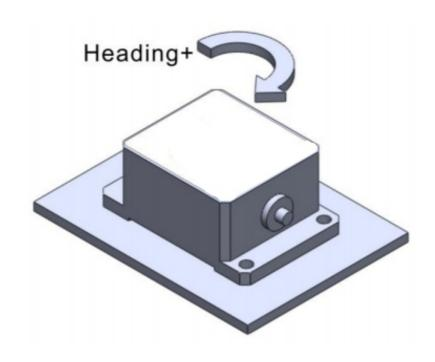
Line	RED	BLACK	Brown	White
function	DC 9V~36V	GND	RS485 B	Rs485 A
	Power positive	Power Negative	or CANL	or CANH



Product size chart



Measuring direction



Production installation notes:

Although DEM201 can compensate magnetic interference, users should choose an environment with the least magnetic interference to install and use. Choose to place DEM201away from iron, nickel, magnets, motors and other magnetic materials as much as possible. If there are these magnets aroundFor the medium, please maintain a distance of at least 0.5m. In order to ensure that the product achieves the best measurement effect, a non-magnetic screwdriver and Non-ferrous screws. Be sure to strictly avoid magnets, motors and other strong magnetic materials within 10cm of the compass, which may cause the compass to measureThe accuracy is irreversibly decreased. Each DEM201 electronic compass is provided with a 2 meter cable, and the cable length is optional. Although DEM201, It can compensate for magnetic deviation in a stable magnetic environment, but it cannot compensate for changing magnetic interference. For example: a wire with direct current generates a magnetic field, If the direct current changes, the size of the magnetic field will also change. Batteries are another source of interference. The magnetic field environment is different for each installation location . Yes, the user must evaluate the feasibility of installation in this operating environment. The heading accurcy of can reach 1.2°, which is beyond doubt after rigorous verification, and the same scientific test methodVital. Our recommended test method is: install the DEM201 electronic compass on a vertically erected aluminum (or other Magnetic material) heading accuracy measurement on the rod (rotating rod is perpendicular to the rotating platform, try to avoid large external magnetic field interference).

SENOFEE

ITEM NO: DEM202

2D Electronic Compass

Email:info@senofee.com / http://www.senofee.com